

#### SILVER MOUNTAIN RESOURCES INC.

CORPORATE PRESENTATION

May 2022

www.SilverMountainResources.com

### Disclaimer

#### TSXV.AGMR

www.SilverMountainResources.com

**IMPORTANT** – YOU MUST READ THE FOLLOWING BEFORE CONTINUING: The information contained in this document has been prepared by Silver Mountain Resources Inc. (the "Company") and contains confidential information pertaining to the business, operations and assets of the Company. The information contained in this document (a) is provided as at the date hereof and is subject to change without notice, (b) does not purport to contain all the information that may be necessary or desirable to fully and accurately evaluate an investment in the Company, and (c) is not to be considered as a recommendation by the Company that any person make an investment in the Securities described herein is speculative and involves a number of risks that should be considered by a prospective investor. This document is confidential and is being provided to you solely for your information and may not be reproduced, in whole or in part, in any form or forwarded or further distributed to any other person. Any forwarding, distribution or reproduction of this document in whole or in part is unauthorized. This presentation is not, and under no circumstances is to be construed as, a prospectus, or advertisement or a public offering of securities of the Company. Prospective investors should not assume that this document is other and should conduct their own analysis and investigation of the Company and consult with their own financial, legal, tax and other business advisors, having regard to their own particular circumstances, before investing in the Company. By accepting and reviewing this document you acknowledge and agree to not utilize any of the information during the process of electronic transmission. You are responsible for protecting against viruses and other destructive items. Your receipt of this electronic formations to ensure that it is free from viruses and other items of a destructive nature. As a consequence of the above, neither the Company nor any director, officer, employee or agent of any of the or any affiliate of any such pers

In making an investment decision, investors must rely on their own examination of the Company and the terms of any investment, including the merits and risks involved. The securities of the Company have not been approved or disapproved by any securities commission, exchange or similar regulatory authority in Canada or elsewhere, nor have any of the foregoing authorities reviewed or in any passed upon the merits, accuracy or adequacy of this presentation. Any representation to the contrary is an offence.

In this presentation, all amounts are in Canadian dollars, unless otherwise indicated. Unless otherwise indicated or the context otherwise requires, all references in this presentation to "AGMR", the "Company," "we," "our," "ours," "us" or similar terms refer to Silver Mountain Resources Inc., together with its wholly-owned subsidiaries. Any graphs, tables or other information in this presentation demonstrating the historical performance of AGMR or of any other entity contained in this presentation are intended only to illustrate past performance and are not necessarily indicative of future performance of AGMR or such other entities.

This presentation has been reviewed and approved by Jose Vizquerra, a director of the Company and a "Qualified Person" within the meaning of National Instrument 43-101 – Standards of Disclosure for Mineral Projects.

HISTORICAL RESOURCE ESTIMATES: This presentation includes a historical resource estimate in respect of the Company's Castrovirreyna Project as set out in the Company's technical report entitled "National Instrument 43-101 Technical Report - Castorvirreyna Project, Peru" dated October 6, 2021 and amended November 18, 2021 with an effective date of August 17, 2021 and available on the Company's profile on <u>www.sedar.com</u>. (i)Historical resource estimates have been classified in accordance with the CIM Definition Standards; (ii) Historical resource estimates are not Mineral Reserves or Mineral Resources and do not have demonstrated economic viability. All figures are rounded to reflect the relative accuracy of the estimates; (iii) Information is as of July, 2019 Source: Sociedad Minera Reliquias SA, the information is based on RM-Master Pro Quality, C. Rodriguez, Abr19; RM-Master Pro Quality, C. Rodriguez, Jul19; (iv) the Qualified Person considers that the historical resource estimates are relevant for the proper understanding of the Castrovirreyna Project and additional exploration, including drilling, could be needed to verify the historical estimate as current Mineral Resources; (v) A qualified person has not done sufficient work to classify the historical estimate as current Mineral Resources or Mineral Reserves.

### Disclaimer

**CAUTIONARY NOTE REGARDING FORWARD-LOOKING INFORMATION AND FORWARD-LOOKING STATEMENTS:** Certain statements in this presentation constitute forward-looking statements and forward looking information within the meaning of applicable Canadian and United States securities legislation (collectively herein referred to as "forward-looking statements"), which can often be identified by words such as "will", "may", "estimate", "expect", "plan", "project", "intend", "anticipate" and other words indicating that the statements are forward-looking. Such forward-looking statements are expectations only and are subject to known and unknown risks, uncertainties and other important factors that could cause the actual results, performance or achievements of the Company or industry results to differ materially from any future results, performance or achievements implied by such forward-looking statements. Such risks and uncertainties include, among others, regulatory risks, risks related to the COVID-19 global pandemic, changes in laws, resolutions and guidelines, market risks, concentration risks, operating history, competition, the risks associated with international and foreign operations and the other risks identified under the heading "Risk Factors" in the Company's final prospectus dated January 26, 2022 and available on the Company's profile on <u>www.sedar.com</u>.

These factors should be considered carefully and readers are cautioned not to place undue reliance on such forward-looking statements. Forward-looking statements are necessarily based upon a number of estimates and assumptions that, while considered reasonable by management of the Company at this time, are inherently subject to significant business, economic and competitive risks, uncertainties and contingencies that could cause actual results to differ materially from those expressed or implied in such statements.

These risks, uncertainties and assumptions could adversely affect the outcome and financial effects of the plans and events described herein. In addition, even if the outcome and financial effects of the plans and events described herein are consistent with the forward-looking statements contained in this presentation, those results or developments may not be indicative of results or developments in subsequent periods. Although the Company has attempted to identify important risks and factors that could cause actual actions, events or results to differ materially from those described in forward-looking statements, there may be other factors and risks that cause actions, events or results not to be as anticipated, estimated or intended. Forward-looking information contained in this presentation is based on the company's current estimates, expectations and projections, which are based on the information available as of the date of this document. Prospective investors should not place undue reliance on any forward-looking statements contained in this presentation and, except as required by applicable law, the Company assumes no obligation to update or revise them to reflect new events or circumstances. Historical statements contained in this document regarding past trends or activities should not be taken as a representation that such trends or activities will continue in the future. In this regard, certain financial information contained herein has been extracted from, or based upon, information available in the public domain and/or provided by the Company. No statement in this document is intended to be nor may be construed as a profit forecast.

An investment in the Company is speculative and involves substantial risk and is only suitable for investors that understand the potential consequences and are able to bear the risk of losing their entire investment. Investors should consider the above noted risks, in addition to many others, and consult with their own legal, tax and financial advisors with respect to all such risks before making an investment.

**THIRD PARTY INFORMATION:** This presentation includes market and industry data which was obtained from various publicly available sources and other sources believed by the Company to be true. Although the Company believes it to be reliable, the Company has not independently verified any of the data from third-party sources referred to in this presentation, or analyzed or verified the underlying reports relied upon or referred to by such sources, or ascertained the underlying assumptions relied upon by such sources. The Company does not make any representation as to the accuracy of such information.

**TAXATION:** Prospective investors should be aware that the purchase of securities of the Company or any entity related thereto may have tax consequences. The Company assumes no responsibility for the tax consequences of any investment. Each prospective investor is strongly encouraged to consult its own tax advisor concerning any purchase of securities of the Company or any entity related thereto.

**CAUTIONARY NOTE TO UNITED STATES INVESTORS:** This presentation does not constitute an offer to sell or the solicitation of an offer to buy, nor shall there be any sale of the securities of the Company in any jurisdiction in which such offer, solicitation or sale would be unlawful. The securities of the Company described herein have not been and will not be registered under the United States federal or state securities laws and may not be offered or sold in the United States, or to, or for the account or benefit of, "U.S. Persons" as such term is defined in Regulation S under the United States Securities Act of 1933, as amended, unless an exemption from registration is available.

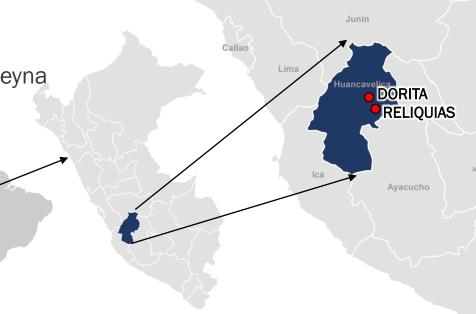
## Who is AgMR? | Highlights

- Fully funded silver developer with +US\$20M in cash
- Debt free company

AGM

- 100% owned asset in the historic mining district of Castrovirreyna
- Ongoing exploration plan of +40,000m DDH
- Proven mining track record of management team and board
- Operations plan with expedited re-start process
- High potential for new gold discoveries
- 2,000tpd concentrator plant
- Operations not constrained by tailings dam capacity

#### Historical Estimate ~80Moz AgEq<sup>vii</sup>



TSXV.AGMR

www.SilverMountainResources.com

		Grades			Contained Metal				
Resource	Volume	Silver	Zinc	Lead	Copper	Silver	Zinc	Lead	Copper
	Kt	g/t	%	%	%	Moz Ag	MIb Zn	Mlb Pb	MIb Cu
Measured	337	264.0	3.6%	2.7%	0.6%	2.9	26.4	19.9	4.2
Indicated	401	301.4	3.4%	2.2%	0.5%	3.9	30.2	19.8	4.6
M & I	737	284.3	3.5%	2.4%	0.5%	6.7	56.6	39.7	8.8
Inferred	2,286	416.3	3.1%	2.7%	1.7%	30.6	153.9	137.0	84.9

(i) Historical resource estimates have been classified in accordance with the CIM Definition Standards; (ii) Historical resource estimates are not Mineral Reserves or Mineral Resources and do not have demonstrated economic viability. All figures are rounded to reflect the relative accuracy of the estimates; (iii) Information is as of July, 2019 Source: Sociedad Minera Reliquias, the information is based on RM-Master Pro Quality, C.

Rodriguez, Apr19; RM-Master Pro Quality, C. Rodriguez, Jul19; (iv)The Qualified Person considers that the historical resource estimates are relevant for the proper understanding of the Castrovirreyna Project and additional exploration, including drilling, could be needed to verify the historical estimate as current Mineral Resources; (v) A qualified person has not done sufficient work to classify the historical estimate as current Mineral Resources or Mineral Reserves; and (vi) The Company is not treating the historical estimate as current Mineral Resources or Mineral Reserves. (vii) Silver Equivalent calculation at price deck: \$21.5/oz Ag, \$1.50/lb Zn, \$1.03/lb Pb, \$4.41/lb Cu

## **Management Team**

Alfredo Bazo President, CEO & Director	<ul> <li>Civil Engineer and certified Project Management Professional</li> <li>Strong track record in project management, financial analysis, cost control and strategic planning</li> <li>Former CEO/CFO positions with Master Drilling Peru, Buenaventura Ingenieros SA, and A TIK I&amp;C SAC</li> <li>Former Cost Control Engineer for Minera Yanacocha SRL</li> </ul>
Jean Pierre Fort	<ul> <li>Strong corporate mining experience track record</li> <li>+10 years of mining experience in supply chain, projects, investor relations, and finance at Volcan Cía. Minera in Peru</li> <li>Experience working in Mining &amp; Metals Investment Banking in Canada</li> <li>MBA from Rotman School of Management, University of Toronto</li> </ul>
Torsten Danne Director of Exploration	<ul> <li>Mining exploration leader with +20 years of international experience</li> <li>Former Exploration Manager at Southern Copper (Argentina) and Nexa Resources (Peru)</li> <li>Strong experience in evaluating multiple types of deposits with specific focus on precious metals</li> <li>MSc in Mineral Exploration from Royal School of Mines, Imperial College, UK</li> </ul>
Luis Perales Plant Superintendent	<ul> <li>+18 years of experience developing and constructing mining plants in Latam</li> <li>Former superintendent of projects at Consorcio Minero Horizonte, Buenaventura Ingenieros, Volcan, and Nexa</li> <li>Metallurgist Eng. from Universidad Nacional de Ingenieria (UNI)</li> </ul>
Liliana Vega VP Sustainable Development	<ul> <li>Chemical Engineer with over 20 years of expertise in the mining industry</li> <li>Former Environmental Manager – Buenaventura Ingenieros SA</li> <li>Prior to Buenaventura she was Project Manager at Delkor Ltd.</li> <li>Previously oversaw all zinc processing and recovery facilities and the metallurgical test work program and the design &amp; construction of new processing systems at Cominco and Minero Peru</li> </ul>

### **Board of Directors**

Jose Vizquerra Chairman	<ul> <li>President &amp; CEO at O3 Mining</li> <li>Former Exc. VP of Strategic Development for Osisko Mining Former Head of BD for Cia. de Minas Buenaventura</li> <li>Former Production and exploration geologist at the Red Lake Gold Mine</li> <li>Qualified Person pursuant to NI 43-101</li> </ul>
Julio Arce Director	<ul> <li>Broad experience in the global mining industry, having worked in 6 different countries for more than 20 years</li> <li>Managed main offices and ran the non-ferrous and bulk commodities divisions for Trafigura</li> <li>London Business School EMBA with a major in Finance and Strategy</li> </ul>
Alfredo Plenge Director	<ul> <li>+25 years experience in the mining and finance industries</li> <li>Private entrepreneur developing mineral prospects and mining opportunities in Peru</li> <li>Former CEO of Castrovirreyna Mining Group, CFO at Sociedad Minera El Brocal, and VP at BCP, Peru's largest bank</li> <li>M.Sc. in Mineral Economics from the Colorado School of Mines and MBA from McGill University</li> </ul>
Blair Zaritsky Independent Director	<ul> <li>+15 years of experience in the mining industry</li> <li>Currently serves as CFO at Osisko Mining and O3 Mining</li> <li>Holds CPA designation</li> </ul>
Victoria Vargas Independent Director	<ul> <li>+18 years of experience in the mining industry</li> <li>Current VP of Investor Relations at Minera Alamos and CFO at VMS Mining</li> <li>Former VP Corporate Communication &amp; IR at Sierra Metals</li> <li>Holds an MBA and Bachelor in Economics</li> </ul>

### **Technical Overview**

#### **Dorita and Huancarpusca Targets**

- Major high-sulfidation epithermal targets with Ag, Au and polymetallic concentrations in silicified-oxidized structures
- Potential for conventional low-cost open pit mining / Heap Leach operation & low stripping

#### **EXPLORATION** 111 SIDI

#### **Poetas and Carmela**

- Large high sulphidation epithermal alteration footprint with high Ag/Au ratios, sheeted veining outcrops
- Bulk-tonnage potential. Close to processing plant with good road access (4 km)

#### Yahuarcocha Targets

- Local breccia-veining mineralization with high Ag-Au credits & base metal concentrations
- Geological potential for both open-cut and high-grade underground mining, located 10km from processing plant

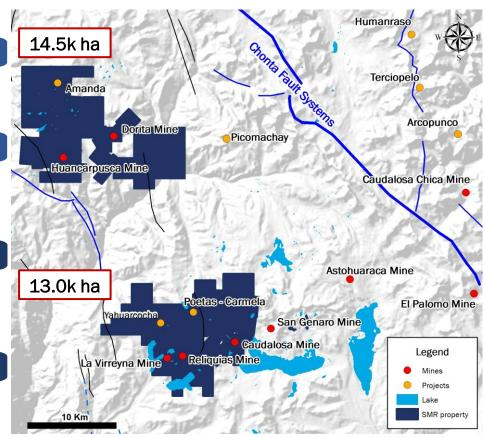
#### **Religuias UG and Religuias Alta OP**

- Deep continuity of main Matacaballo, Sacasipuedes veins & others
- ELD ADVANCED BROWNFIELD Mine in good condition with historical capacity to produce 3.4 Moz Ag with Zn, Pb, Cu & Au in concentrates during first 2.5 years

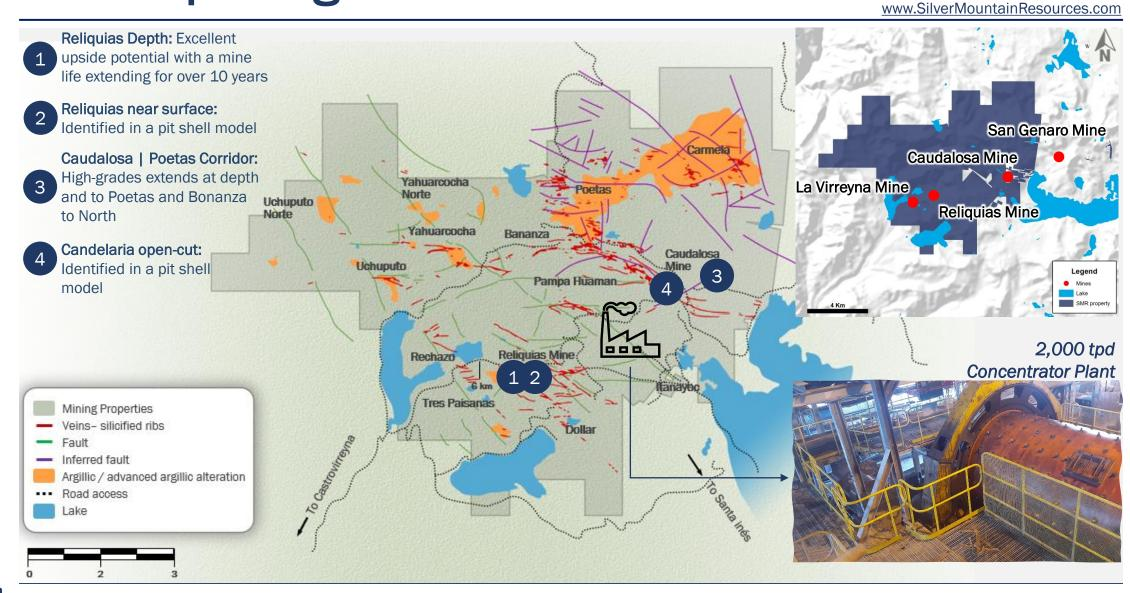
#### Caudalosa Grande UG and Candelaria OP

- Possible synergies to be realized by sharing common mine infrastructure to reduce up-front costs
- The corridor is an attractive extension to envisioned operations due to high grades and closeness to the processing plant

#### ~27,500 ha Land Package




## **Close-up to AgMR**



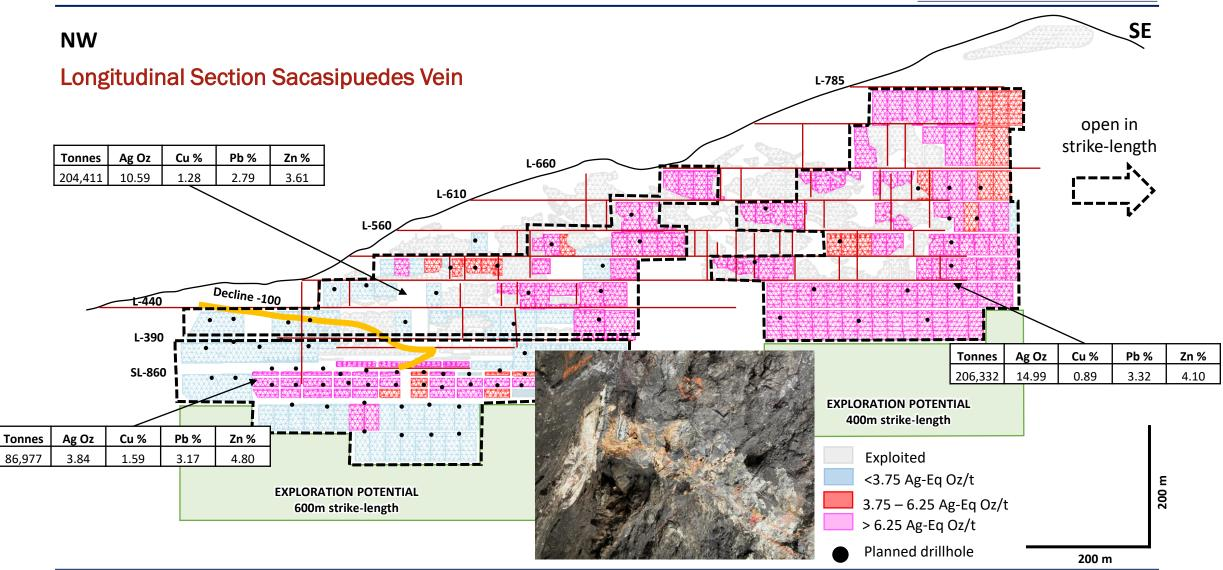
### Reliquias Mine | Matacaballo Vein

www.SilverMountainResources.com



## Reliquias Mine | Sacasipuedes Vein

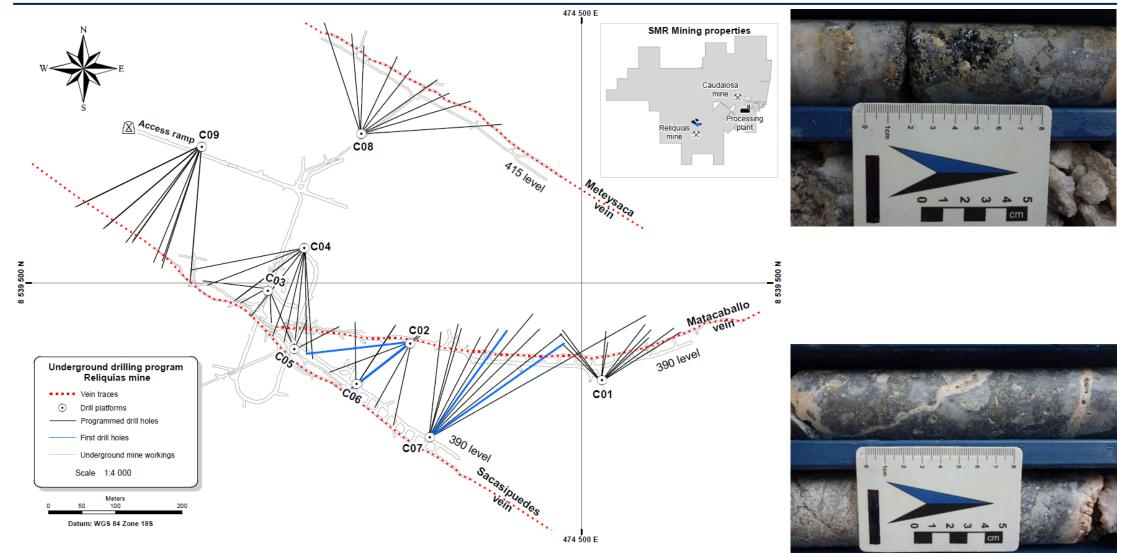
www.SilverMountainResources.com



## **Reliquias Mine** | Drilling Activities

#### TSXV.AGMR

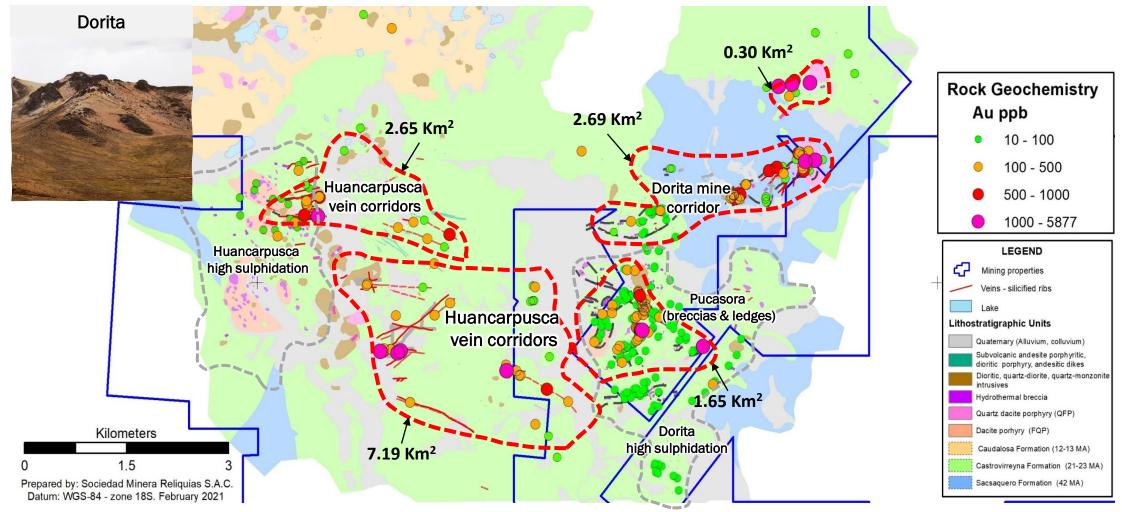
www.SilverMountainResources.com



### Exploration Potential | Dorita & Huancarpusca TSXV.AGMR

www.SilverMountainResources.com

#### High potential precious metals & polymetallic targets located north of Reliquias Mine



## **Capital Structure**

TSXV.AGMR www.SilverMountainResources.com

Capital Structure			Our Investors			
Shares Outstanding	MSh. 186.4					
Stock Options @ US\$0.30	MSh.	5.9	FRANKLIN TEMPLETON Investments	MERK		
Stock Options @ C\$0.50	tock Options @ C\$0.50 MSh.		5.4%	5.4%		
Warrants @ US\$0.90	MSh.	16.8		Corott		
Warrants @ C\$0.70	MSh.	26.5	120	Sprott		
Fully Diluted Shares	MSh.	237.8	Eric Sprott	Asset Management LP		
Market Cap.	C\$M	\$55.9 <sup>1</sup>	2.1%	1.4%		
Cash	C\$M	\$29.8 <sup>2</sup>	Insiders	37.9%		
Debt	C\$M	\$nil <sup>3</sup>	Institutions	35.5%		

<sup>1.</sup> April 15, 2022, closing price of \$0.31

2. Cash balance as of December 31, 2021, of US\$7.0M plus IPO Net Proceeds of C\$24.6M, less US\$2.9M repayment of debt to Trafigura (FX Rate 0.789)

3. Fully paid in February 2022

AgMR

## **Strategic Summary**

#### - Resource Upgrade & Exploration

• Aggressive DDH plan & studies Resource Upgrade New Zones Development +~40,000m

#### - Mine Concession Rights

 Maintain & consolidate current land package

#### - Permits & Studies

Commence brownfield & greenfield exploration

#### - Debt Free Company

#### - Tailings Dam

• Establish stability and secure future production

#### - Concentrator Plant Refurbishment

• Set up the plant & components to be ready to produce

### **In Summary**

Former silver producing property with substantial brownfield and greenfield upside

# Significant district-wide exploration potential, with over 27,000 hectares of underexplored mining concessions

Aggressive development plans at Reliquias, with expedited process to start-up, made possible by advanced permitting and existing infrastructure

Existing underground workings and process plant in good condition, requiring only minor refurbishment to re-start production

Reliquias Alta near-surface deposits add near-term optionality

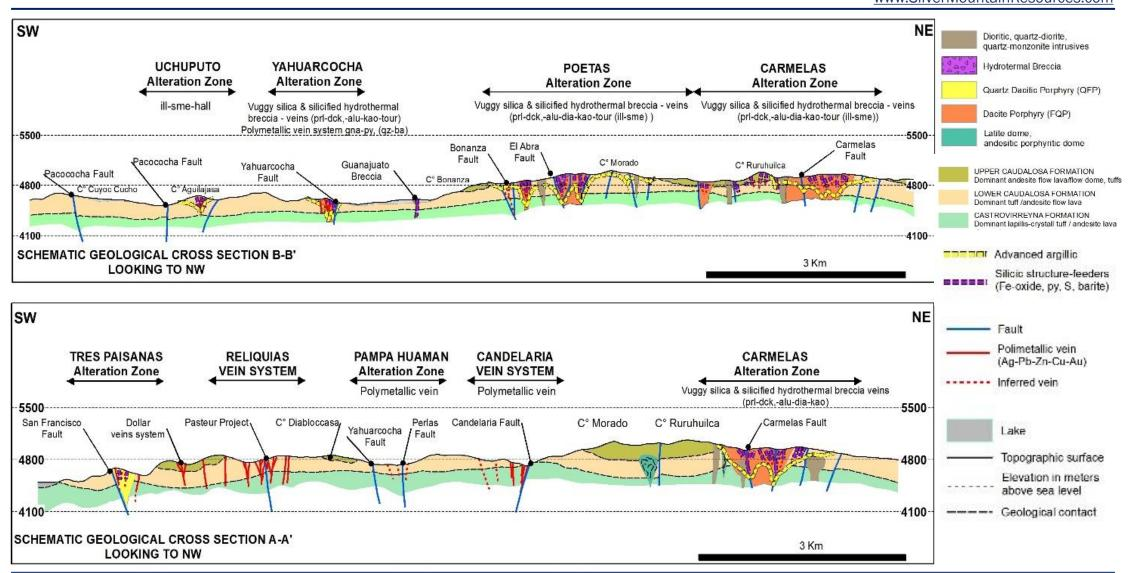
Combined Reliquias mines and Dorita & Huancarpusca are a solid platform for further exploration and development



# Appendix

### Brownfields | Scale Up Opportunity

www.SilverMountainResources.com



## Why Silver?

#### Silver is a valuable & practical industrial commodity... and appealing precious metal

- Annual global silver consumption of ~1Boz Ag
- Industry has been in physical deficit recently
- Silver is the best thermal and electrical conductor of all metals
- Growing demand for use in photovoltaic solar panels and 5G networks
- Growing demand from automotive sector as it electrifies
- Demand as a safe haven investment is rising along with gold





## Appendix | Reliquias Mine



## Appendix | Reliquias Mine (UG View)





### Appendix | Dorita & Huancarpusca



## Appendix | Concentrator Plant







#### SILVER MOUNTAIN RESOURCES INC.

CORPORATE PRESENTATION

May 2022

www.SilverMountainResources.com